



4, Hallett Gardens, Yeovil, Somerset BA20 1BH Guide Price £180,000

Towers Wills are pleased to offer to market this wonderful two bedroom property perfect for a First Time Buyer's or Investor. The house briefly comprises of; entrance hall, lounge, separate dining/breakfast room, recently fitted kitchen, two double bedrooms, modern bathroom and low maintenance patio area. The property is conveniently located with many local amenities including shops, primary school and within walking distance of the town centre.

Entrance Hall

Double glazed door to the front, stairs to the first floor, laminate floor and radiator.

Dining Room 3.24m x 2.96m

Double glazed window to the front, laminate floor and radiator.

Lounge 3.43m x 3.66m

Double glazed patio doors to the garden, laminate floor, radiator and under stairs cupboard.

Kitchen 3.69m x 3.60m

Comprising of a range of wall, base and drawer units, wooden work surfacing with porcelain sink and mixer tap, space for fridge freezer, space for washing machine, integrated oven with four ring induction hob and cookerhood over, wall mounted heated towel rail, wall mounted boiler, radiator and double glazed window to the side.

First Floor Landing

Loft access.

Bedroom One 3.01m x 4.00m

Double glazed window to the front, laminate floor, radiator and built-in wardrobe.

Bedroom Two 2.36m x 3.62m

Double glazed window to the rear, laminate floor and radiator.

Bathroom 1.87m x 2.30m

Suite comprising white panel bath with shower over, wash hand basin with vanity unit, low level w.c, wall mounted heated towel rail, laminate flooring and double glazed window to the rear.

Rear Garden

There is a low maintenance rear garden, being mainly laid to patio and offering convenient outdoor space.

Key Features

- Within Walking Distance of the Town Centre
- Well Presented Throughout
- Two Double Bedrooms
- Low Maintenance
 Rear Garden

Contact Us

Towers Wills Estate
Agents - Yeovil

114, Hendford Hill

Yeovil

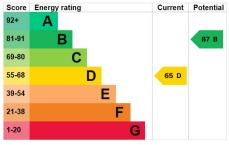
Somerset

BA202RF

T: 01935 577032

E: info@towerswills.co.uk


Energy Efficiency













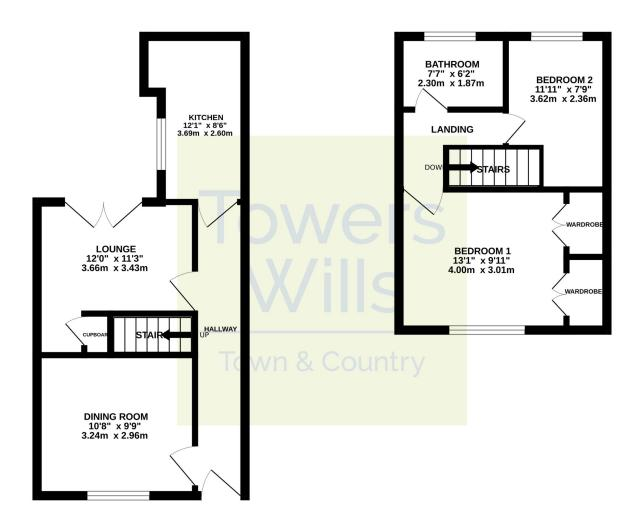






GROUND FLOOR 310 sq.ft. (28.8 sq.m.) approx.

1ST FLOOR 250 sq.ft. (23.2 sq.m.) approx.



TOTAL FLOOR AREA: 560 sq.ft. (52.0 sq.m.) approx.

Whilst every attempt has been made to ensure the accuracy of the floorplan contained here, measurement of doors, windows, rooms and any other terms are approximate and no responsibility is taken for any error, prospective purchaser. The services, systems and appliances shown have not been tested and no guarante as to their operability or efficiency can be given.

Please Note No tests have been undertaken of any of the services and any intending purchasers should satisfy themselves in this regard. Towers Wills Ltd for themselves and for the vendor of this property whose agents they are, give notice that, (i) these particulars do not constitute any part of an offer or contract, (ii) all statements contained within these particulars are made without responsibility on the part of Towers Wills or the vendor, (iii) whilst made in good faith, none of the statements contained within these particulars are to be relied upon as a statement of representation or fact, (iv) any intending purchaser must satisfy him/herself by inspection or otherwise as to the correctness of each of the statements contained within these particulars, (v) the vendor does not make or give either Towers Wills or any person in their employment any authority to make or give representation or warranty whatsoever in relation to this property.

Photographs / Floor Plans Photographs are reproduced for general information and it must not be inferred that any item is included for sale with this property. Please note floor plans are not to scale and are for identification purposes only. The photographs used in these particulars may have been taken with the use of a wide angle lens. If you have any queries as to the size of the accommodation or plot, please address these with the agent prior to making an appointment to view